

FRAMELESS IS MORE

Frameless cabinets offer you MORE - more storage, more organizing options, more value, and more ways to express your style.

1900: VITA | Natura Collection | Cork • MATISSE | Paint | White






Unlike traditional face frame cabinetry, frameless cabinets combine the clean look of modern, full-overlay, flush-fitting doors and drawers. The unobstructed, full-access interiors create more storage and an organized space, while providing superior strength and trendsetting style.



STRENGTH

Solid full-top construction and drawers with a 75lb. load capacity provide superior strength, structural precision, and lasting value.



STYLE

Clean lines, slim gaps, and flush-fitting drawers compliment interior design styles ranging from ultra-modern to traditional.



SPACE

Greater accessibility, unobstructed by a frame, creates more usable space and gives you easy access to your items inside.





FORM, FUNCTION, & VALUE

Smart, innovative design that meets budget boundaries without compromising personal style or construction quality.

1600/1900: MATISSE | Paint | Alabaster, Silvermist, & Pepper



QUALITY INSIDE & OUT

Designed to custom fit your home and your budget, 1600 Series gives you superior construction and lasting value without compromising beauty, space, or storage solutions.



VALUE Our most affordable option, 1600 Series has all the advantages of frameless construction plus plenty

of custom options.



FUNCTION

Blending beauty and practical features, our cabinets are built to withstand daily use while maintaining appearance and long-term value.





STORAGE

Full-extension drawers, roll-outs, and creative storage solutions give you greater organizing options and more usable space.





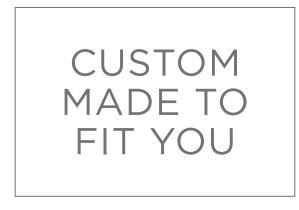
ENDLESS STYLE & OPTIONS

The beauty of strength and versatility combined with affordable custom capabilities, allowing form and function to live in harmony.

1900: PASADENA | Red Oak | Twilight • PASADENA | Paint | Pepper



DID



Our most diverse cabinet line allows you to blend door styles, textures, and finish options. Choose from exotic or standard wood species, metal frame doors with glass for a sophisticated accent, or a creative design feature for a look that's all your own.



VERSATILE

1900 Series offers countless options and storage features to help you create your ideal space and express your style.



CUSTOM Each Bellmont cabinet is

built-to-order to give you a perfect fit that adds functional elegance and style to your home.



DETAILS

Choose modern accents like back-painted, clear, satin etched, or mirrored glass for a sophisticated, distinctive look all your own.

. . . PHOTO: M-10 | Natural Aluminum | White Glass ion Cabinetry & Design (Rancho Cordova, CA) David D. Livingston



VERO

TRUE EURO DESIGN

Inspired by Italian minimalist design, the true absence of handles emphasizes clean lines and soothing symmetry for an elegant, harmonious look.

VERO: **STOCKHOLM** | Walnut | Natural • **SEASIDE** | Paint | Pepper



SIMPLE, FUNCTIONAL, & SOPHISTICATED

Blend efficiency with subtle sophistication. VERO's true absence of handles creates clean lines and smooth transitions between materials for a calm, soothing space with effortless style.



LINEAR RAIL

Our sleek and simple integrated rail system provides a slender, unseen channel for easy access to drawers. This system allows you to elevate the efficiency of your kitchen without interference from handles or hardware.

. . . Available Finishes: Aluminum, Black, & White



CLEAN LINES

Precision cut frameless cabinets create straight lines and pleasing geometric patterns, providing smooth transitions between materials and color palettes.



NO HANDLES

Eliminating handles and hardware helps focus the eye where it belongs - on the stunning door styles and complex finishes. You'll delight in a calm, clutterfree space and appreciate the functionality and convenience.



VERO: VITA | Natura Collection | Sage • PORTA | Porta Collection | Mocaccino Matte & Bianco Matte





WHAT'S YOUR STYLE?

From classic to contemporary, and subtle to bold, we have the style and selection that will define you and your home.

1900: AVANT | Paint | Alabaster • METRO | Walnut | Bourbon



CLASSIC AMERICAN STYLE

-

-

-

TRADITIONAL A natural elegance that will stand the test of time.

1900: **MONTICELLO** | Heirloom Collection | Lace

]



A BLEND OF OLD & NEW

TRANSITIONAL Combine simplicity and texture for a look all your own.

1900: CHESTERFIELD | Red Oak | Sunbleached • CHESTERFIELD | Paint | White



CLEAN, STRAIGHT LINES

0

E.E.E.E.E.E.E. E. E.

CONTEMPORARY Uniting form & function with harmonious materials.

1900: COVE | Paint | Pepper • MADRID | Walnut | Bourbon







MCKINLEY Alder | Spice



CREST Cherry | Sienna



COLONY Maple | Natural



Cherry | Bourbon | Black

SOCIETY

Cherry | Sienna | Black



VALLEY Rustic Alder | Autumn



ICON Cherry | Bourbon



RETRO | INTRO Paint | Stucco

VEER

Paint | Denim

EVOKE | INVOKE Paint | Silvermist



METRO Cherry Veneer | Natural





LINEAGE Paint | Pavestone

BEVEL Alder | Praline



WHITNEY

Alder | Autumn

TIVOLI Paint | Silvermist



STUDIO

Alder | Bourbon

AXIOM Cherry | Toffee

INDEX Red Oak | Thundercloud



PENTA Textured Laminate Weathered



PORTA High-Gloss Laminate Argento Gloss

TERRA Textured Laminate | Roanoke

P = Paint • A = Alder • RA = Rustic Alder • C = Cherry • RO = Red Oak • RWO = Rift White Oak • M = Maple T = Textured Laminate • VC = Velluto Collection • PC = Porta Collection • F = Thermofoil









GRIFFIN Paint | Aqua



MADRID Rift White Oak Veneer | Bistro PARIS: Vertical Grain Option.

FIRMA Textured Laminate | Glasgow





MATISSE Paint | Silverplate



NOVA Textured Laminate | Aspen



MODENA Soft-Touch Laminate | Grano



Thermofoil | White



VERONA Soft-Touch Laminate | Noce

LANCASTER Cherry | Toffee | Black





SAVANNAH Paint | Biscuit | Mocha





PROVIDENCE Alder | Rosemary | Villa III



VINTAGE Sapele | Sienna



DENALI

Alder | Spice

BRIARCLIFF Cherry | Toffee



HIGHLAND

Cherry | Espresso

MONTICELLO Paint | Biscuit | Taupe





Paint | Heirloom | Shadow

CRYSTAL

Maple | Autumn | Black

PARK AVENUE Walnut | Natural



BOSTON Alder | Praline | Mocha



SONOMA Rustic Alder | Blue Corn Villa II



WHISTLER Alder | Peppercorn

MUIR Alder | Autumn

COTTAGE

Paint | White

CONCORD Cherry | Bistro

SPRINGFIELD Paint | White







LANAI



BERKELEY Cherry | Toffee



AVALON Maple | Praline



HANA Sapele | Bourbon



CHESTERFIELD Paint | Aqua



BUNGALOW Cherry | French Roast



PIEDMONT Maple | Natural

Sapele | Sienna



METRO Maple Veneer | Natural

ALBA Prefinished Wood Veneer Cork



MADRID Rift White Oak Veneer | Praline PARIS: Vertical Grain Option.



VITA* Prefinished Wood Veneer Mineral



STOCKHOLM* Sapele Veneer | Sienna



EURO Thermofoil | White




MODENA Soft-Touch Laminate | Grano VERONA: Vertical Grain Option.



PISA⁺ Soft-Touch Laminate | Noce

VERO



PORTA High-Gloss Laminate Grigio Gloss

TERRA Textured Laminate | Roanoke



MODENA Soft-Touch Laminate | Grano

PISA* Soft-Touch Laminate | Noce



1900: VITA | Natura Collection | Cork • MATISSE | Paint | White

MATERIAL OPTIONS

P = Paint • C = Cherry • RWO = Rift White Oak • M = Maple • W = Walnut • S = Sapele NC = Natura Collection • PC = Porta Collection • T = Textured Laminate • VC = Velluto Collection

•Vertical Grain Match

ORDER A SAMPLE

BellmontCabinets.com

Photography is great for inspiration, but a tactile experience can truly help you decide. That's why we're happy to send you product samples to mix & match materials, finishes, and colors in the convenience of your home.



MATERIALS AND FINISHES

Bellmont Cabinet Co. offers a unique collection of door styles, available in a variety of on-trend materials and finish options.

Some exclusions apply. See your Bellmont Cabinet Co. Dealer for details.

1900: COVE | Paint | Pepper • MADRID | Wal<u>nut | Bourbon</u>





Great pride is taken in our eco-sensitive finishing processes. A blend of handcraftsmanship and state-of-the-art machinery produce beautiful color depth and a long-lasting smooth satin finish. Durability and ease of maintenance are ensured by the final automated application of our topcoat.



STAIN

Stains are hand-applied with our multi-step process and protected with multiple coats of clear, eco-sensitive catalyzed conversion varnish.



PAINT

Our durable, earth-friendly satin paint finishes are achieved through an innovative multi-layer application process of primers, pigmented color, and topcoat.



ARTISTRY

Replicate old-world charm and elegance by highlighting open wood grain and door details with unique paint colors, subtle dry-brush glazes, sanding, distressing, and other handcrafted touches.



ENVIRONMENTAL **STEWARDS**

Bellmont Cabinet Co. has demonstrated an ongoing commitment to environmental responsibility and sustainability for 30+ years, and when given the choice, we choose 'GREEN'.

This is why we're a certified member of the Environmental Stewardship Program (ESP), administered by the Kitchen Cabinets Manufacturers Association (KCMA). This voluntary program supports our commitment to conservation and ensures our compliance in air quality, sustainable material usage, emissions, energy-efficient manufacturing, and waste & recycling management.



For more information, visit: BellmontCabinets.com

1900 VERO

METAL FRAME DOOR PROGRAM

EXPRESS YOUR STYLE

Add a modern accent using metal frame cabinet doors to coordinate with contemporary and transitional door styles. Our metal frame and finish options provide endless design possibilities to incorporate style, color, and texture into your space.

FRAME & FINISH*



INSERT OPTIONS: Mirror | Back-Painted Glass* | Acrylic Resin | Clear | Satin Etched





*Available in Gloss or Matte Finish.

ILLUSION

IT'S EASY TO SEE.


Create a dramatic effect with Illusion's onyx powder-coated frame, grey glass, and 3" black back-painted border for an innovative design dimension.

PAINT + GLAZE

Replicate the look of classic painted cabinetry and old world elegance. These unique paint colors include a subtle dry-brush glaze that results in a finish synonymous with heirloom furniture.

_ace Candleligh

*Color related warranty claims are not available for this collection.



Ideal for accents or complete rooms of cabinetry. Each stain-based color is created with a pigment and glaze combination, allowing the wood grain to show through. Available in three finish levels, each adding a hand-applied detail such as sand-through and distressing.





STAIN, GLAZE, & DISTRESSING

- Available on Alder & Rustic Alder. | Villa III Shown. -



GLAZING

A vintage-inspired finish, glazing is a hand-applied transparent coating that highlights open wood grain and architectural details.

- Available on Paint, Alder, Cherry, Red Oak, Rift White Oak, & Maple. -Not all color combinations shown. | See your Bellmont Cabinet Co. Dealer for details.

Silverplate*

Naval*

Slightly opaque, these heavily pigmented stains coat the material's surface in color and allow the open wood grain to show through. The result is a paint-like finish with a textured surface. - Available on Red Oak only. -



*Premium Stain | **Color related warranty claims are not available for this collection.



White*

Alabaster*

SOLID COLOR STAIN COLLECTION

COLOR & TEXTURE




*Premium Stain

PAINT

Durable, lasting, earth-friendly satin paint finishes are achieved using an innovative multi-layer application process of primers, pigmented color, and topcoat. For best results, paint finish doors are constructed with a choice of all HDF or Maple & HDF wood material.

White	Alabaster	Biscuit	Stucco	Silverplate
Greige	Amazon	Silvermist	Aqua	Naval
Pavestone	Pepper	Cityscape		

FASHION PAINT COLORS





1600 VERO

ALDER

Native to the Pacific Northwest, Alder has a fine, smooth, straight grain with random mineral streaks, tight knots, and mild color variations from pale reds to reddish-browns.

- Also available in Rustic Alder, featuring random pin holes, knots, and grain variation. -Some exclusions apply. See your Bellmont Cabinet Co. Dealer for details.



Peppercorn*

*Premium Stain

46 | BellmontCabinets.com

1900: KAHANA | Alder | Bourbon




RED OAK

A timeless American classic, Red Oak is known for its coarse texture, predominant contrasting grain patterns, and overall strength and durability. Color variations from pale yellows to reddish-browns are typical and more prominent with light or natural finishes.

CHERRY

Common in fine furniture, Cherry is an eastern grown hardwood that exhibits a smooth, tight grain, and mild color variations from pale yellows to deep reddish-browns. Fine pin holes, pitch pockets, grain variation, and darkening with age all occur naturally, adding to the beauty of Cherry.





1900: BRIARCLIFF | Cherry | Bourbon • BRIARCLIFF | Paint | Silvermist 1900: PASADENA | Red Oak | Bourbon • PASADENA | Paint | White 1600

*Premium Stain



RIFT WHITE OAK

An American-grown hardwood, White Oak is light to medium-brown in color. Boards are cut perpendicular to the growth ring, creating a unique, straight grain pattern with light-colored flecks. The fresh, contemporary appearance is ideal for modern or classic door styles.

Admired for its consistency, Maple's dense, smooth grain patterns and uniform coloring allow it to take lighter stain colors well. The occasional dark mineral streak and mild color variations add to Maple's character.





*Premium Stain



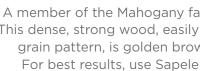




*Premium Stain

WALNUT

Black American Walnut grows in the eastern states, and like Cherry, has been synonymous with fine woodworking for centuries. This rich brown wood has an attractive grain pattern and is prized for its warmth and strength. Walnut will lighten with age and light exposure.









SAPELE

A member of the Mahogany family, Sapele is native to central Africa. This dense, strong wood, easily recognized by the well-defined ribbon grain pattern, is golden brown in color and will darken with age. For best results, use Sapele on flat panel or shaker style doors.



WINDSWEPT COLLECTION

WEATHERED STAINS


Beautifully inconsistent, color variances are emphasized as the underlying wood grain is highlighted. Finished kitchens may be all the same, or range in color from door-to-door or within the same door. - Available on Alder, Cherry, Red Oak, & Rift White Oak. | Shown on Red Oak. -



*Premium Stain **Color related warranty claims are not available for this collection.



Sturdy, prefinished veneer panels with the same lively appearance and benefits as traditional hardwood panels. The advanced European mixmatch and varnishing technologies result in a high-quality low-sheen material ideal for European inspired designs.



NATURA COLLECTION

PREFINISHED WOOD VENEER

- Door Styles: Alba & Vita -

panel-to-panel and door-to-door may occur, and are not considered defects.



HIGH-GLOSS & SUPER-MATTE LAMINATE

This lightweight, durable, and chemical resistant plastic is a 'green' product that can be recycled. The surface is treated with a transparent coating cured under UV-light to enhance durability. - Door Style: Porta -

Bianco Gloss	Argento Gloss	Mocaccino Gloss	Grigio Gloss	
Bianco Matte	Argento Matte	Mocaccino Matte	Grigio Matte	Nero Matte







TEXTURED LAMINATE (TSS)

Growing in popularity, Conifer has a consistent and lively linear wood grain. The textured surfaces exhibit authentic natural character and focus on color, which continues to gain greater importance than the type of wood itself. - Door Styles: Terra, Firma, & Fusion -





1600/1900: FIRMA | Linea Collection | Fenceline • FIRMA | Alterna Collection | Concrete



1600/1900: **FIRMA** | Legno Collection | Coastal



WHAT IS TSS?

TEXTURED LAMINATE

Designed to replicate real organic colors and patterns. TSS is a thermally structured surface bonded to a substrate with heat and pressure using a textured steel plate. The result is a durable tactile surface with greater color uniformity and ease of maintenance compared to natural hardwood.



TEXTURED LAMINATE (TSS)

As real as it gets! These durable textured surfaces are inspired by nature, replicating traditional characteristics of wood. The markings create an interplay of light and shadow, making textured laminate a contemporary favorite! - Door Styles: Terra, Firma, Penta, Nova, & Fusion -Some exclusions apply.









TEXTURED LAMINATE (TSS)

Not wood, but a collection of unique textured patterns, for those seeking to add simple touch of color and decoration.

- Door Styles: Firma & Fusion -



Soft and silky to the touch, with scratch and fingerprint-resistant properties. These matte laminates are manufactured using a sophisticated coating process, making them a perfect low-maintenance alternative to real Oak or Walnut veneers. - Door Styles: Modena, Verona, & Pisa -







VELLUTO COLLECTION


SOFT-TOUCH LAMINATE

THE DIFFERENCE IS IN THE DETAILS

Personalize your space with creative storage solutions that make your kitchen more comfortable, convenient, and fun to use!

1900: PENTA | Legno Collection | Aspen • PASADENA | Villa I | Blue Corn







LEGRA DRAWER STORAGE DIVIDERS














































ENVIRONMENTAL STEWARDS

Bellmont Cabinet Co. has demonstrated an ongoing commitment to environmental responsibility and sustainability for 30 years, and when given the choice, we choose 'GREEN'. Steps like these protect our planet and secure the future for our children.

This is why we're a certified member of the Environmental Stewardship Program (ESP), administered by the Kitchen Cabinet Manufacturers Association (KCMA). Joining this voluntary program supports our commitment to conservation and ensures our compliance in air quality, emissions, sustainable material usage, energy-efficient manufacturing, and waste & recycling management.

Photography and color samples have been reproduced as accurately as possible and are for depiction only. To ensure highest satisfaction, we recommend ordering finished material samples for best color, wood grain, and finish representation when making your selection.

© 12/21 Bellmont Cabinet Co